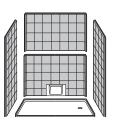
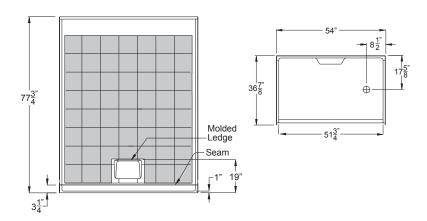
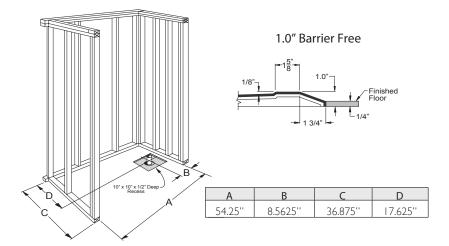
877-392-2531 **EZAble**







gray shading represents wood backing



AcrylX[™] multi-piece showers

EZA 5436 BF 5P 1.0 L /R

OUTER DIMENSION	54'' × 36.875'' × 77.75''
ENCLOSURE (up to)	51.75''× 76.75''
THRESHOLD	I'' Barrier Free
DRAIN	Left or Right
HANDED	Drain
SHIPPING WEIGHT	450
LOAD FACTOR	2.4
TRUCK LOAD FACTOR	1.5





NOTES

*COL Change of level threshold has a manageable 0.25" vertical rise to easily coordinate with minimum finished flooring.

CODES IPC, UPC, ANSI Z 124.2 NAHB, HUD and FHA.

EasyBase[™] Self-supporting and pre-levelled shower base, EasyBase[™], is standard on all barrier free multi-piece showers. EasyBase[™] is not offered on EasyStep[™] models.

BACKING All multi-piece showers are offered standard with reinforced walls.

RAPID SHIP All multi-piece showers are in stock for rapid shipment - ships in four business days.

WARRANTY All multi-piece showers are offered with an unprecedented lifetime limited warranty.

EZ Able* | ezable.com 801 S. Garfield Ave., Ste 130 Traverse City, MI 49686