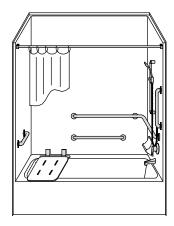
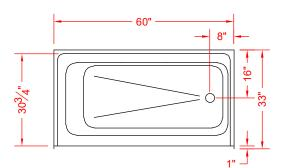
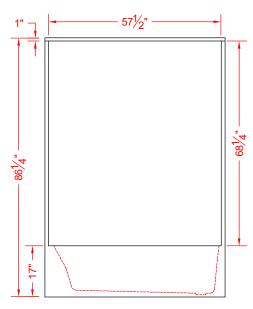
MODEL: XSTS6032A17* L/R



PERSPECTIVE VIEW - N.T.S. MODEL SHOWN HERE AS: RIGHT PLUMBING RIGHT DRAIN *ALL ACCESSORIES OPTIONAL



TOP VIEW - SCALE $\frac{3}{8}$ " = 1'-0"



FRONT ELEVATION - SCALE: ³/₈" = 1'-0"

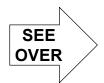
PRODUCT SPECIFICATIONS:

-Single-piece tub/shower module shall be constructed of gelcoat/fiberglass with full integral plywood backing -Rough-In: Stud opening +1/4" -0" Nominal Dimensions.

C.S.I. FORMAT SPECIFICATION TEXT AVAILABLE

| PRODUCT INFORMATION: | OPTIONAL ACCESSORIES: | CODES: |
|--|--|--|
| -Accessories: Factory installed, unless prone to | INSTALLED AT FACTORY: | Designed and manufactured in compliance with |
| damage during installation/shipping. Polished | -Seat, folding | the following standards and codes: |
| chrome/satin stainless standard, others available. | -Grab bar | -ANSI Z124.2 Standards for Plastic Showers |
| -Colors: White as standard, others to match any | -Soap dish | -ADA Accessibility Guidelines for Buildings and |
| major fixture manufacturer, also available with | -Mixing valve, pressure-balancing, lever handle, | Facilities |
| sprayable solid surface in many colors | pre-plumbed tree to supply elbow | -ANSI A117.1 A - Accessible and Usable |
| | -Curtain rod brackets | Buildings and Facilities |
| | | -ANSI A117.1 B - Accessible and Usable |
| | INSTALLED BY OTHERS: -Curtain and rod | Buildings and Facilities |
| | -Curtain and rod | -IPC International Plumbing Code -UPC Uniform Plumbing Code |
| | | |
| | | |
| | | |
| | | |
| | | NOTICE OF LIMITATION: |
| | | |
| | | |
| | | |
| | | |
| We reserve the right to make revisions without notice in the design of fixtures or in packaging unless this right has specifically been waived at the time the order is accepted. | | |
| Intelligent Designs | | page 1 of 2 |



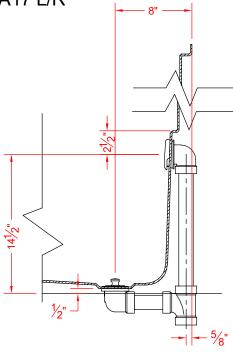


Features:

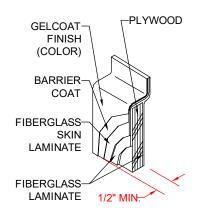
-ADA compliant single-piece tub shower -Molded, one-piece gelcoat/fiberglass shower module

-"Smooth" wall finish, white (standard) -Integral full wood backing for strength and unlimited accessory placement





SECTION A-A - SCALE: 3" = 1'-0"



DETAIL CS - SCALE: N.T.S. CROSS SECTION DETAIL

