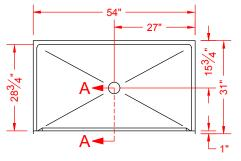
MODEL: P5430B75B*

*ALL ACCESSORIES OPTIONAL

BARRIER FREE



TOP VIEW - SCALE $\frac{3}{8}$ " = 1'-0"



Features:

MODEL # P5430B75B

P5430B2B

- -Molded, one-piece gelcoat/fiberglass shower pan
- -Available in various Threshold heights -On all threshold heights 1-1/2" or taller, no mud set is required
- -On all threshold heights 1-1/4" or shorter, no mud set is required and an anchoring adhesive kit is supplied



FRONT ELEVATION - SCALE: $\frac{3}{8}$ " = 1'-0"

*OTHER THRESHOLD HEIGHTS AVAILABLE UPON REQUEST

UNIT THRESHOLD
HEIGHT HEIGHT
Y Z*
5-3/4" 3/4" MIN

2" MAX

* - SEE BACK FOR DETAIL SECTIONS

PRODUCT SPECIFICATIONS:

PERSPECTIVE VIEW - N.T.S.

-Single-piece shower pan shall be constructed of gelcoat/fiberglass -Rough-In: Stud opening +1/4" -0" Nominal Dimensions.

C.S.I. FORMAT SPECIFICATION TEXT AVAILABLE

PRODUCT INFORMATION:

-Colors: White as standard, others to match any major fixture manufacturer, also available with sprayable solid surface in many colors -Custom curb heights, other than shown, are available (between min. and max.)

OPTIONAL ACCESSORIES:

INSTALLED BY OTHERS:

- -T-shaped WaterStopper kit
- -Semi-permanent threshold adapter -No-caulk brass drain

CODES:

<u>Designed and manufactured in compliance with</u> the following standards and codes:

-A.N.S.I. Z124.2 Standards for Plastic Showers

NOTICE OF LIMITATION:

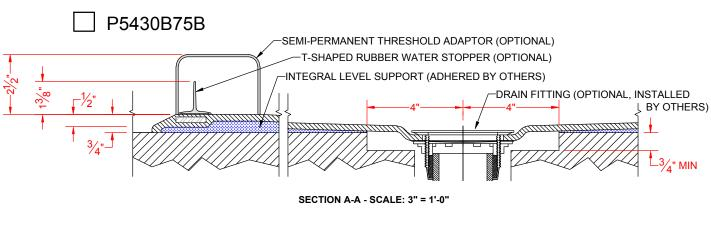
-Adhere to floor as required Does not meet:

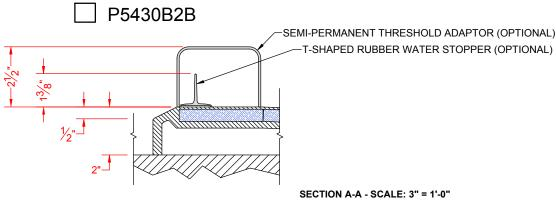
-I.P.C. International Plumbing Code
-U.P.C. Uniform Plumbing Code



We reserve the right to make revisions without notice in the design of fixtures or in packaging unless this right has specifically been waived at the time the order is accepted.

page 1 of 2





OTHER THRESHOLD HEIGHTS AVAILABLE UPON REQUEST