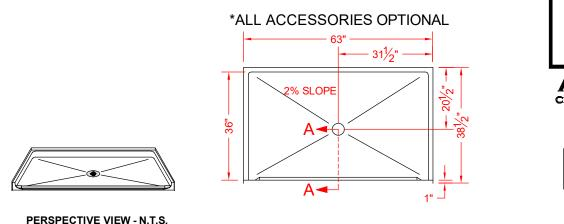
MODEL: P26337A75B*



TOP VIEW - SCALE $\frac{3}{8}$ " = 1'-0"

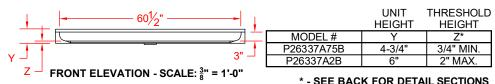




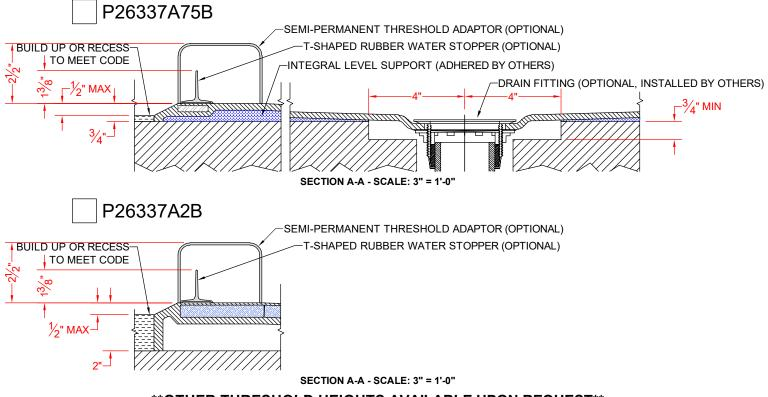
Features: -ADA compliant single-piece shower pan -Molded, one-piece gelcoat/fiberglass shower pan

-Available in various threshold heights -On all threshold heights 1-1/4" or shorter no mud set is required, but an epoxy adhesive kit is supplied -On all threshold heights 1-1/2" or taller, no mud set is required

***OTHER THRESHOLD HEIGHTS AVAILABLE UPON REQUEST**



PRODUCT SPECIFICATIONS: -Single-piece shower pan shall be constructed of g -Rough-In: Stud opening +1/4" -0" Nominal Dimen C.S.I. FORMAT SPECIFICATION TEXT AVAILAB	gelcoat/fiberglass sions.	
PRODUCT INFORMATION: -Colors: White as standard, others to match any major fixture manufacturer, also available with sprayable solid surface in many colors -Custom curb heights, other than shown, are available (between min. and max.)	ACCESSORIES: INSTALLED BY OTHERS: -T-Shaped rubber WaterStopper kit -Semi-permanent threshold adaptor -No-caulk brass drain	CODES: Designed and manufactured in compliance with the following standards and codes: -ANSI Z124.2 Standards for Plastic Showers -ADA Accessibility Guidelines for Buildings and Facilities -ANSI A117.1 A - Accessible and Usable Buildings and Facilities -ANSI A117.1 B - Accessible and Usable Buildings and Facilities -IPC International Plumbing Code -UPC Uniform Plumbing Code
		NOTICE OF LIMITATION: -Recess as needed to meet code -Adhere to floor as required
We reserve the right to make revisions without notice in the design of fixtures or in packaging unless this right has specifically been waived at the time the order is accepted.		page 1 of 2



OTHER THRESHOLD HEIGHTS AVAILABLE UPON REQUEST



page 2 of 2