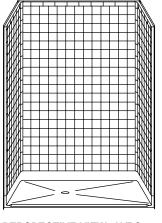
MODEL: 5XRS6029E75B* L/R

DETAIL CD

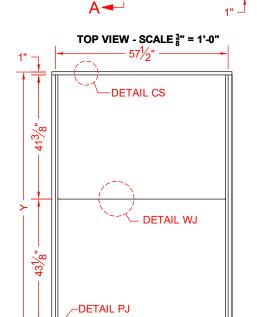
*ALL ACCESSORIES OPTIONAL

60"

BARRIER FREE



PERSPECTIVE VIEW - N.T.S. MODEL SHOWN HERE AS: LEFT DRAIN



Features:

-Molded, five-piece gelcoat/fiberglass barrier free shower module

-"RealTile" wall finish, white (standard)
-Integral full wood backing for strength and unlimited accessory placement

SEE OVER

-Flat upper back wall to avoid interference for window trim kits, grab bars, etc.

-Available in various threshold heights

-On all threshold heights 1-1/2" or taller, no mud set is required

-On all threshold heights 1-1/4" or shorter, no mud set is required and an anchoring adhesive kit is supplied

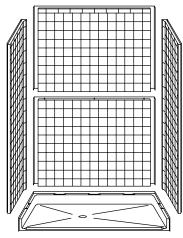


 MODEL#
 Y
 Z*

 5XRS6029E75B
 90-1/2"
 3/4" MIN

 5XRS6029E2B
 91-3/4"
 2" MAX

* - SEE BACK FOR DETAIL SECTIONS



ASSEMBLY VIEW - N.T.S.

PRODUCT SPECIFICATIONS:
-Multi-piece shower module shall be constructed of gelcoat/fiberglass with full integral plywood backing
-Rough-In: Stud opening +1/4" -0" Nominal Dimensions.

C.S.I. FORMAT SPECIFICATION TEXT AVAILABLE

PRODUCT INFORMATION:

-Accessories: Polished chrome/satin stainless standard, others available.

available (between min. and max.)

-Colors: White as standard, others to match any major fixture manufacturer, also available with sprayable solid surface in many colors -Custom curb heights, other than shown, are

-Soap dish
-Mixing valve pre

-Seat, folding

-Grab bar

-Mixing valve, pressure-balancing, lever handle, pre-plumbed tree to supply elbow

OPTIONAL ACCESSORIES:

FRONT ELEVATION - SCALE: 3" = 1-0"

-Curtain rod brackets

-Curtain and rod

-Flange-Window trim kits

INSTALLED BY OTHERS:

-T-shaped WaterStopper kit

-Semi-permanent threshold adapter

-No-caulk brass drain

ICODES:

Designed and manufactured in compliance with the following standards and codes:

-A.N.S.I. Z124.2 Standards for Plastic Showers

NOTICE OF LIMITATION:

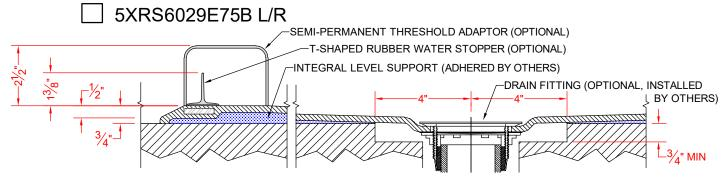
-Adhere to floor as required Does not meet:

-I.P.C. International Plumbing Code -U.P.C. Uniform Plumbing Code

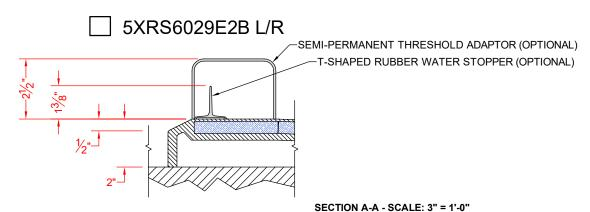


We reserve the right to make revisions without notice in the design of fixtures or in packaging unless this right has specifically been waived at the time the order is accepted.

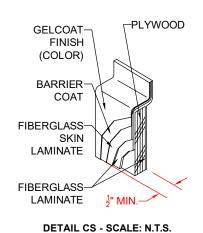
page 1 of 2



SECTION A-A - SCALE: 3" = 1'-0"



OTHER THRESHOLD HEIGHTS AVAILABLE UPON REQUEST



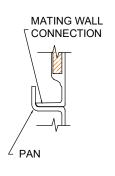
CROSS SECTION DETAIL

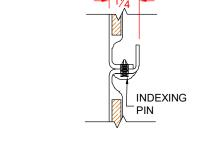
BACK WALL

CONNECTION
CLIP

RATCHETING
SURFACE
SIDE WALL

DETAIL CD - SCALE: 3" = 1'-0"
CORNER DETAIL





DETAIL PJ - SCALE: 3" = 1'-0" PAN JOINT DETAIL

DETAIL WJ - SCALE: 3" = 1'-0"
WALL JOINT DETAIL

