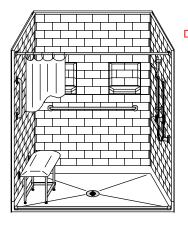
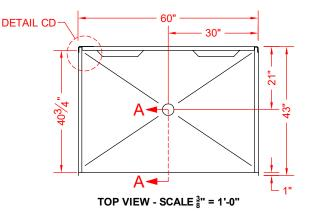
# MODEL: 5LBS6042B1T.V2\*

## \*ALL ACCESSORIES OPTIONAL

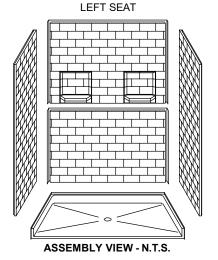
## BARRIER FREE

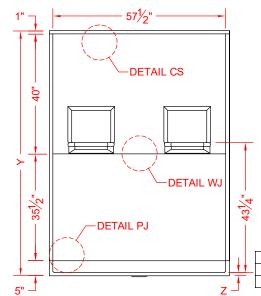






PERSPECTIVE VIEW - N.T.S. **MODEL SHOWN HERE AS:** RIGHT PLUMBING





FRONT ELEVATION - SCALE:  $\frac{3}{8}$ " = 1'-0"

## Features:

- -Molded, five-piece gelcoat/fiberglass barrier free shower module
- -"Subway Tile", 4" x 8" simulated tile wall finish, white (standard)
- -Integral full wood backing for strength and unlimited accessory placement
- -Available in various threshold heights
- -On all threshold heights 1-1/4" or shorter, no mud set is required and an anchoring adhesive kit is supplied
- -On all threshold heights 1-1/2" or taller, no mud set is required

## \*OTHER THRESHOLD HEIGHTS **AVAILABLE UPON REQUEST**

|                | UNIT    | THRESHOLD |
|----------------|---------|-----------|
|                | HEIGHT  | HEIGHT    |
| MODEL#         | Υ       | Z*        |
| 5LBS6042B1T.V2 | 81-1/2" | 1" MIN    |
| 5LBS6042B2T.V2 | 82-1/2" | 2" MAX    |

\* - SEE BACK FOR DETAIL SECTIONS

## PRODUCT SPECIFICATIONS:

-Multi-piece shower module shall be constructed of gelcoat/fiberglass with full integral plywood backing -Rough-In: Stud opening +1/4" -0" Nominal Dimensions.

#### C.S.I. FORMAT SPECIFICATION TEXT AVAILABLE

#### PRODUCT INFORMATION:

-Accessories: Factory installed, unless prone to damage during installation/shipping. Polished chrome/satin stainless standard, others available. -Colors: White as standard, others to match any major fixture manufacturer, also available with sprayable solid surface in many colors -Custom curb heights, other than shown, are available (between min. and max.)

#### ACCESSORIES:

**INSTALLED BY OTHERS:** 

-Grab bar

-Seat, folding

-Mixing valve, pressure-balancing, lever handle, pre-plumbed tree to supply elbow

- -Curtain and rod
- -T-Shaped rubber WaterStopper kit
- -Semi-permanent Threshold Adaptor
- -Soap dish
- -No-caulk brass drain

#### CODES:

Designed and manufactured in compliance with the following standards and codes:

-ANSI Z124.2 Standards for Plastic Showers

-UPC / IPC compliant when in accordance with Section 408.5 (UPC, 2021)

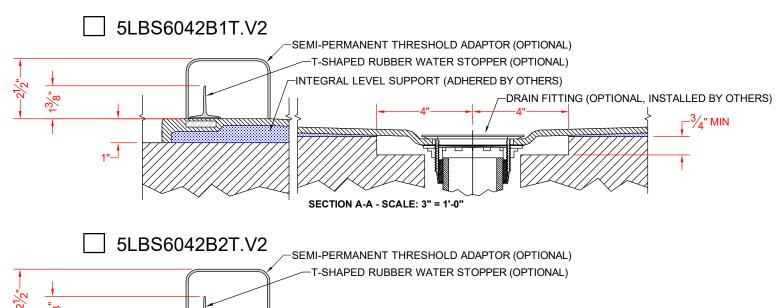
## NOTICE OF LIMITATION:

-Adhere to floor as required



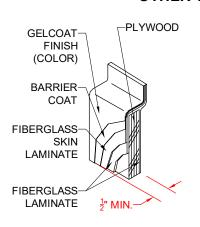
We reserve the right to make revisions without notice in the design of fixtures or in packaging unless this right has specifically been waived at the time the order is accepted.

page 1 of 2



SECTION A-A - SCALE: 3" = 1'-0"

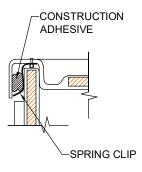
\*\*OTHER THRESHOLD HEIGHTS AVAILABLE UPON REQUEST\*\*

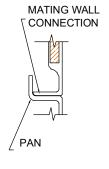


INDEXING PIN

DETAIL CS - SCALE: N.T.S. CROSS SECTION DETAIL

DETAIL FD - SCALE: N.T.S. FRAMING DETAIL





DETAIL CD - SCALE: 3" = 1'-0"
CORNER DETAIL

DETAIL PJ - SCALE: 3" = 1'-0" PAN JOINT DETAIL

