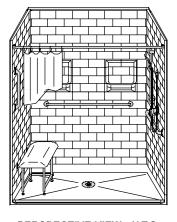
MODEL: 5LBS6036B75B*

*ALL ACCESSORIES OPTIONAL

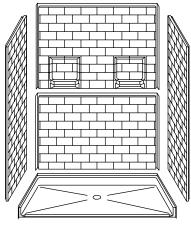
BARRIER FREE

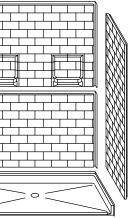


DETAIL CD 30" 343/ TOP VIEW - SCALE 3" = 1'-0"



PERSPECTIVE VIEW - N.T.S.





DETAIL CS **DETAIL WJ** DETAIL PJ

FRONT ELEVATION - SCALE: 3" = 1'-0"

Features:

- -Molded, five-piece gelcoat/fiberglass shower module
- -"Subway Tile", 4" x 8" simulated tile wall finish, white (standard)
- -Integral full wood backing for strength and unlimited accessory placement
- -Available in various threshold heights
- -On all threshold heights 1-1/4" or shorter, no mud set is required and an anchoring adhesive kit is supplied
- -On all threshold heights 1-1/2" or taller, no mud set is required

*OTHER THRESHOLD HEIGHTS **AVAILABLE UPON REQUEST**

	UNIT	THRESHOLD
	HEIGHT	HEIGHT
MODEL#	Y	Z*
5LBS6036B75B	81-1/4"	3/4" MIN.
5LBS6036B2B	82-1/2"	2" MAX.

* - SEE BACK FOR DETAIL SECTIONS

PRODUCT SPECIFICATIONS:

ASSEMBLY VIEW - N.T.S.

-Multi-piece shower module shall be constructed of gelcoat/fiberglass with full integral plywood backing -Rough-In: Stud opening +1/4" -0" Nominal Dimensions.

C.S.I. FORMAT SPECIFICATION TEXT AVAILABLE

PRODUCT INFORMATION:

- -Accessories: Factory installed, unless prone to damage during installation/shipping. Polished chrome/satin stainless standard, others available. -Colors: White as standard, others to match any major fixture manufacturer, also available with
- -Custom curb heights, other than shown, are available (between min. and max.)

sprayable solid surface in many colors

OPTIONAL ACCESSORIES:

INSTALLED BY OTHERS:

- -Seat, folding
- -Grab bar
- -Soap dish
- -Mixing valve, pressure-balancing, lever handle, pre-plumbed tree to supply elbow
- -Curtain rod brackets
- -Curtain and rod
- -T-shaped WaterStopper kit
- -Semi-permanent threshold adapter
- -No-caulk brass drain

CODES:

Designed and manufactured in compliance with the following standards and codes:

- -A.N.S.I. Z124.2 Standards for Plastic Showers
- -I.P.C. International Plumbing Code
- -U.P.C. Uniform Plumbing Code

NOTICE OF LIMITATION:

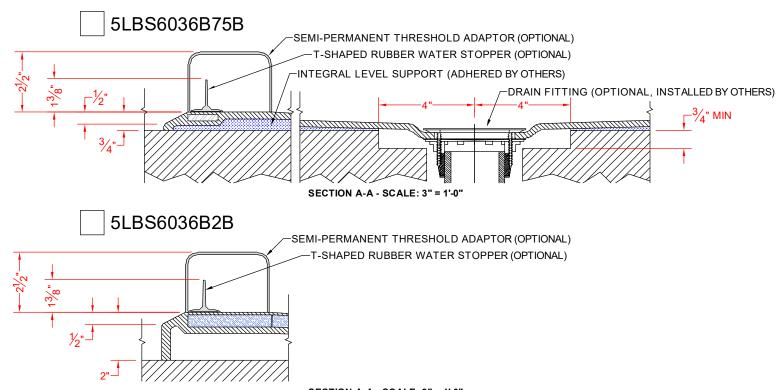
-Adhere to floor as required



We reserve the right to make revisions without notice in the design of fixtures or in packaging unless this right has specifically been waived at the time the order is accepted.

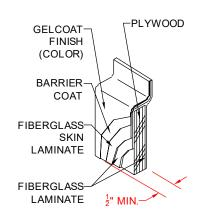
REV. 2015

page 1 of 2

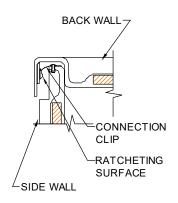


SECTION A-A - SCALE: 3" = 1'-0"

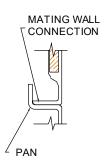
OTHER THRESHOLD HEIGHTS AVAILABLE UPON REQUEST



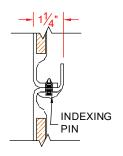
DETAIL CS - SCALE: 3" = 1'-0"
CROSS SECTION DETAIL



DETAIL CD - SCALE: 3" = 1'-0"
CORNER JOINT DETAIL



DETAIL PJ - SCALE: 3" = 1'-0"
PAN JOINT DETAIL



DETAIL WJ - SCALE: 3" = 1'-0"
BACK WALL JOINT DETAIL

