# MODEL: 5LBS6032E75B\* L/R

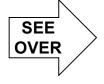
### BARRIER Free

# 

r kee

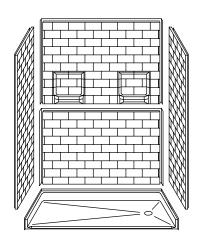
TOP VIEW - SCALE 3" = 1'-0"

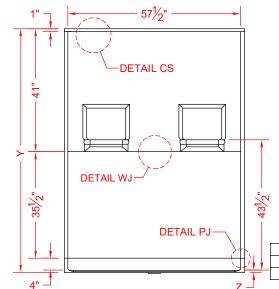
\*ALL ACCESSORIES OPTIONAL



## PERSPECTIVE VIEW - N.T.S. MODEL SHOWN HERE AS:

RIGHT PLUMBING LEFT SEAT RIGHT DRAIN





#### Features:

- -Molded, five-piece gelcoat/fiberglass shower module
- -"Subway Tile", 4" x 8" simulated tile wall finish, white (standard)
- -Integral full wood backing for strength and unlimited accessory placement
- -Available in various threshold heights
- -On all threshold heights 1-1/4" or shorter, no mud set is required and an anchoring adhesive kit is supplied
- -On all threshold heights 1-1/2" or taller, no mud set is required

# \*OTHER THRESHOLD HEIGHTS AVAILABLE UPON REQUEST

	UNII	THRESHOLD
	HEIGHT	HEIGHT
MODEL#	Υ	Z*
5LBS6032E75B	81-1/4"	3/4" MIN.
5LBS6032E2B	82-1/2"	2" MAX.

\* - SEE BACK FOR DETAIL SECTIONS

**ASSEMBLY VIEW - N.T.S.** 

#### FRONT ELEVATION - SCALE: $\frac{3}{8}$ " = 1'-0"

#### PRODUCT SPECIFICATIONS:

-Multi-piece shower module shall be constructed of gelcoat/fiberglass with full integral plywood backing -Rough-In: Stud opening +1/4" -0" Nominal Dimensions.

#### C.S.I. FORMAT SPECIFICATION TEXT AVAILABLE

#### PRODUCT INFORMATION:

-Accessories: Factory installed, unless prone to damage during installation/shipping. Polished chrome/satin stainless standard, others available. -Colors: White as standard, others to match any major fixture manufacturer, also available with sprayable solid surface in many colors

-Custom curb heights, other than shown, are available (between min. and max.)

### OPTIONAL ACCESSORIES:

**INSTALLED BY OTHERS:** 

-Seat, folding

-Grab bar

-Soap dish

- -Mixing valve, pressure-balancing, lever handle, pre-plumbed tree to supply elbow
- -Curtain rod brackets
- -Curtain and rod
- -T-shaped WaterStopper kit
- -Semi-permanent threshold adapter
- -No-caulk brass drain

#### CODES:

Designed and manufactured in compliance with the following standards and codes:

-ANSI Z124.2 Standards for Plastic Showers

-UPC / IPC compliant when in accordance with Section 408.5 (UPC, 2021)

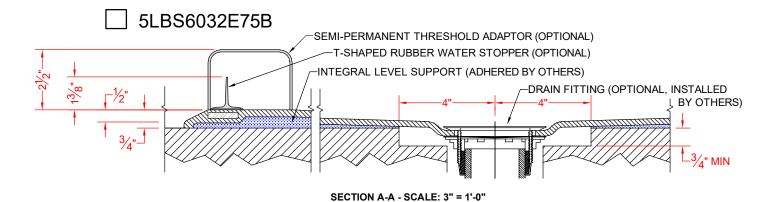
#### NOTICE OF LIMITATION:

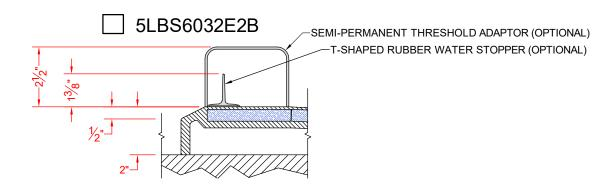
-Adhere to floor as required



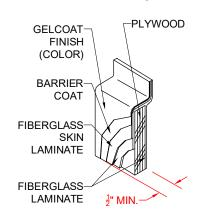
We reserve the right to make revisions without notice in the design of fixtures or in packaging unless this right has specifically been waived at the time the order is accepted.

page 1 of 2

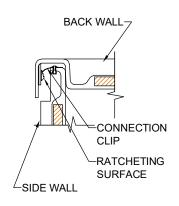




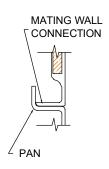
# SECTION A-A - SCALE: 3" = 1'-0" \*\*OTHER THRESHOLD HEIGHTS AVAILABLE UPON REQUEST\*\*



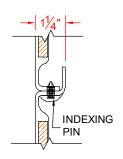
DETAIL CS - SCALE: N.T.S. CROSS SECTION DETAIL



DETAIL CD - SCALE: 3" = 1'-0"
CORNER DETAIL



DETAIL PJ - SCALE: 3" = 1'-0" PAN JOINT DETAIL



DETAIL WJ - SCALE: 3" = 1'-0"
WALL JOINT DETAIL

