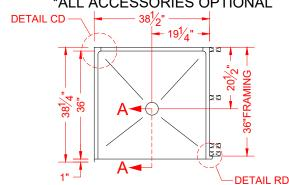
MODEL: 4LSS4038A5T* L/R

*ALL ACCESSORIES OPTIONAL



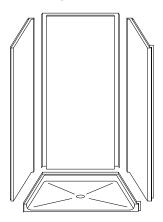
TOP VIEW - SCALE 3" = 1'-0"

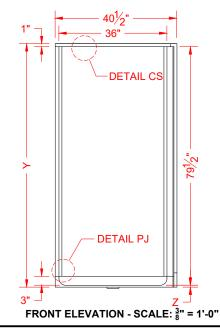




PERSPECTIVE VIEW - N.T.S. **MODEL SHOWN HERE AS:**

LEFT SHELL LEFT PLUMBING RIGHT REVEAL





Features:

- -ADA compliant multi-piece transfer shower
- -Molded, four-piece gelcoat/fiberglass shower module
- -Smooth wall finish, white (standard)
- -Integral full wood backing for strength and unlimited accessory placement
- -Available in various threshold heights
- -On all threshold heights 1-1/4" or shorter, no mud set is required and an anchoring adhesive kit is supplied
- -On all threshold heights 1-1/2" or taller, no mud set is required

*OTHER THRESHOLD HEIGHTS **AVAILABLE UPON REQUEST**

	CIVII	THILLOHOLD
	HEIGHT	HEIGHT
MODEL#	Υ	Z*
4LSS4038A5T	81-1/8"	5/8" MIN.
4LSS4038A2T	82-1/2"	2" MAX.

* - SEE BACK FOR DETAIL SECTIONS

PRODUCT SPECIFICATIONS:

-Multi piece shower module shall be constructed of gelcoat/fiberglass with full integral plywood backing -Rough-In: Stud opening +1/4" -0" Nominal Dimensions.

C.S.I. FORMAT SPECIFICATION TEXT AVAILABLE

PRODUCT INFORMATION:

-Accessories: Factory installed, unless prone to damage during installation/shipping. Polished chrome/satin stainless standard, others available. -Colors: White as standard, others to match any major fixture manufacturer, also available with sprayable solid surface in many colors

-Custom curb heights, other than shown, are available (between min. and max.)

OPTIONAL ACCESSORIES:

INSTALLED BY OTHERS:

- -Grab bar
- -Seat. folding
- -Mixing valve, pressure balancing, lever handle, pre-plumbed tree to supply elbow
- -Curtain and rod
- -T-Shaped rubber WaterStopper kit
- -Semi-permanent threshold adaptor
- -No-caulk brass drain

CODES:

Designed and manufactured in compliance with the following standards and codes:

-ANSI Z124.2 Standards for Plastic Showers -ADA Accessibility Guidelines for Buildings and Facilities

-ANSI A117.1 A - Accessible and Usable **Buildings and Facilities**

-ANSI A117.1 B - Accessible and Usable **Buildings and Facilities**

-IPC International Plumbing Code

-UPC Uniform Plumbing Code

NOTICE OF LIMITATION:

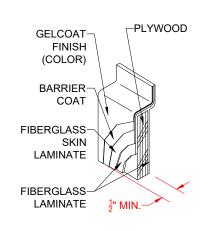
-Recess floor to meet code -Adhere to floor as required



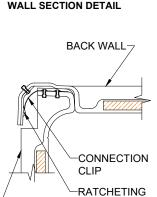
We reserve the right to make revisions without notice in the design of fixtures or in packaging unless this right has specifically been waived at the time the order is accepted.

BUILD UP OR RECESS T-SHAPED RUBBER WATER STOPPER (OPTIONAL) INTEGRAL LEVEL SUPPORT (ADHERED BY OTHERS) DRAIN FITTING (OPTIONAL, INSTALLED BY OTHERS) SECTION A.A. - SCALE: 3" = 1'-0" SECTION A.A. - SCALE: 3" = 1'-0" SECTION A.A. - SCALE: 3" = 1'-0"

OTHER THRESHOLD HEIGHTS AVAILABLE UPON REQUEST



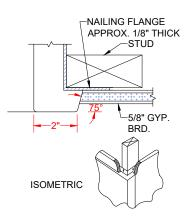
DETAIL CS - SCALE: N.T.S. WALL SECTION DETAIL



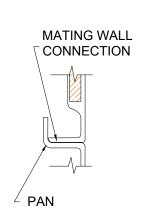
SURFACE

DETAIL CD - SCALE: NTS WALL JOINT DETAIL

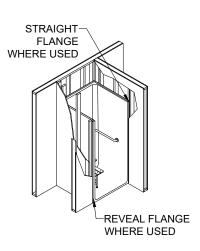
 $^{\perp}$ SIDE WALL



DETAIL RD - SCALE: NTS REVEAL DETAIL



DETAIL PJ - SCALE: NTS PAN JOINT DETAIL



DETAIL FD - SCALE: N.T.S.
TYPICAL FRAMING

