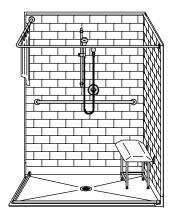
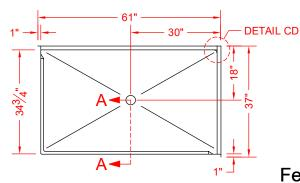
# MODEL: 3LBSC6036FB75B.V2\* L/R

\*ALL ACCESSORIES OPTIONAL

# BARRIER FREE



**PERSPECTIVE VIEW - N.T.S.** 



TOP VIEW - SCALE  $\frac{3}{8}$ " = 1'-0"

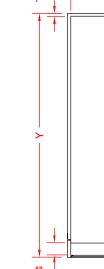
DETAIL CS

**DETAIL PJ** 

FRONT ELEVATION - SCALE: 3" = 1'-0"



## Features:



- -Molded, three-piece gelcoat/fiberglass barrier free corner shower module -"Subway Tile", 4" x 8" simulated tile wall finish, white (standard)
- -Integral full wood backing for strength and unlimited accessory placement
- -Flat back wall to avoid interference for window trim kits, grab bars, etc.
- -Available in various threshold heights
- -On all threshold heights 1-1/4" or shorter, no mud set is required and an anchoring adhesive kit is supplied
- -On all threshold heights 1-1/2" or taller, no mud set is required

# \*OTHER THRESHOLD HEIGHTS **AVAILABLE UPON REQUEST**

UNIT THRESHOLD HEIGHT HEIGHT

3LBSC6036FB75B.V2 81-1/4"	O / AU B AIR I
02800000018708.12   01 171	3/4" MIN
3LBSC6036FB2B.V2 82-1/2"	2" MAX

\* - SEE BACK FOR DETAIL SECTIONS

**ASSEMBLY VIEW - N.T.S.** 

#### PRODUCT SPECIFICATIONS:

-Multi-piece shower module shall be constructed of gelcoat/fiberglass with full integral plywood backing -Rough-In: Stud opening +1/4" -0" Nominal Dimensions.

#### C.S.I. FORMAT SPECIFICATION TEXT AVAILABLE

#### PRODUCT INFORMATION:

- -Accessories: Polished chrome/satin stainless standard, others available.
- -Colors: White as standard, others to match any major fixture manufacturer, also available with sprayable solid surface in many colors
- -Custom curb heights, other than shown, are available (between min. and max.)

### OPTIONAL ACCESSORIES:

**INSTALLED BY OTHERS:** 

- -Grab bar
- -Seat, folding
- -Mixing valve, pressure balancing, lever handle, pre-plumbed tree to supply elbow
- -Soap dish
- -Corner curtain rod kit and full-sized curtain
- -T-Shaped rubber WaterStopper kit
- -Semi-permanent threshold adaptor
- -No-caulk brass drain

### CODES:

Designed and manufactured in compliance with the following standards and codes:

-ANSI Z124.2 Standards for Plastic Showers

-UPC / IPC compliant when in accordance with Section 408.5 (UPC, 2021)

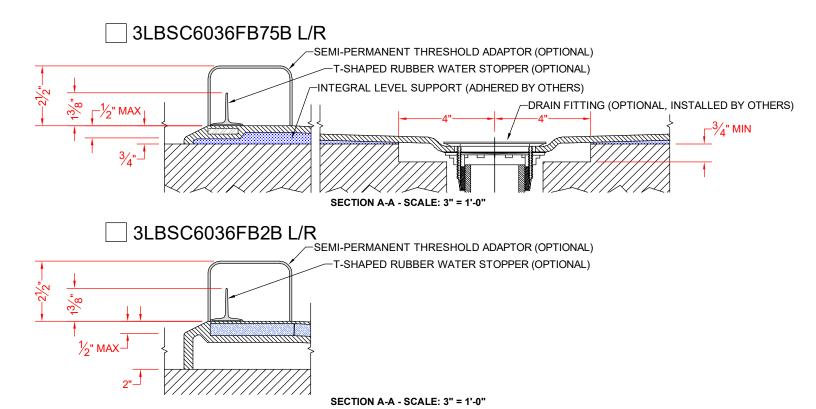
#### NOTICE OF LIMITATION:

-Adhere to floor as required

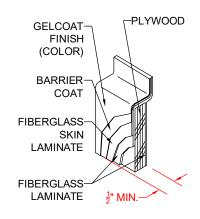


We reserve the right to make revisions without notice in the design of fixtures or in packaging unless this right has specifically been waived at the time the order is accepted.

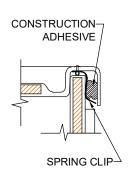
page 1 of 2



#### \*\*OTHER THRESHOLD HEIGHTS AVAILABLE UPON REQUEST\*\*



DETAIL CS - SCALE: 3" = 1'-0"
CROSS SECTION DETAIL



MATING WALL CONNECTION

DETAIL CD - SCALE: 3" = 1'-0"
CORNER JOINT DETAIL

DETAIL PJ - SCALE: 3" = 1'-0"
PAN JOINT DETAIL

